Marshall University Marshall Digital Scholar

Biological Sciences Faculty Research

Biological Sciences

9-2011

Effects of in situ freezing on soil net nitrogen mineralization and net nitrification in fertilized grassland of northern China

X. Zhang

W. Bai

Frank S. Gilliam Marshall University, gilliam@marshall.edu

Q. Wang

X. Han

See next page for additional authors

Follow this and additional works at: http://mds.marshall.edu/bio sciences faculty



Part of the Agricultural Science Commons, and the Agronomy and Crop Sciences Commons

Recommended Citation

Zhang X, W Bai, FS Gilliam, X Han, and L Li. 2011. Effects of in situ freezing on soil nitrogen mineralization in fertilized grassland, northern China. Grass and Forage Science 66:391-401.

This Article is brought to you for free and open access by the Biological Sciences at Marshall Digital Scholar. It has been accepted for inclusion in Biological Sciences Faculty Research by an authorized administrator of Marshall Digital Scholar. For more information, please contact zhangj@marshall.edu, martj@marshall.edu.

| Authors X. Zhang, W. Bai, Frank S. Gilliam, Q. Wang, X. Han, and L. Li | | | | |
|---|--|--|--|--|
| | | | | |
| | | | | |
| | | | | |
| | | | | |
| | | | | |
| | | | | |
| | | | | |
| | | | | |
| | | | | |
| | | | | |
| | | | | |
| | | | | |
| | | | | |
| | | | | |





Effects of in situ freezing on soil net nitrogen mineralization and net nitrification in fertilized grassland of northern China

X. Zhang*, W. Bai*, F. S. Gilliam†, Q. Wang*, X. Han* and L. Li*

*State Key Laboratory of Vegetation and Environmental Change, Institute of Botany, The Chinese Academy of Sciences, Beijing, China, and †Department of Biological Sciences, Marshall University, Huntington, WV, USA

Abstract

Effects of soil freezing on nitrogen (N) mineralization have been the subject of increased attention in the ecological literature, though fewer studies have examined N mineralization responses to successive mild freezing, severe freezing and cyclic freeze-thaw events. Even less is known about relationships of responses to soil N status. This study measured soil N mineralization and nitrification in the field along an experimental N gradient in a grassland of northern China during the dormant season (October 2005-April 2006), a period in which freezing naturally occurs. Net N mineralization exhibited great temporal variability, with nitrification being the predominant N transformation process. Soil microbial biomass C and N and extractable NH₄ + pools declined by 40, 52, and 56%, respectively, in April 2006, compared with their initial concentrations in October 2005; soil NO₃⁻ pools increased by 84%. Temporal patterns of N mineralization were correlated with soil microbial biomass C and N. N mineralization and nitrification increased linearly with added N. Microbial biomass C in treated soils increased by 10% relative to controls, whereas microbial N declined by 9%. Results further suggest that freezing events greatly alter soil N dynamics in the dormant season at this site, with considerable available N accumulating during this period.

Keywords: nitrogen cycling, nitrification, soil freezing, nitrogen deposition, litter production, grassland

Correspondence to: L. Li, State Key Laboratory of Vegetation and Environmental Change, Institute of Botany, The Chinese Academy of Sciences, 20 Nanxincun Xiangshan, Beijing 100093, China.

E-mail: llinghao@ibcas.ac.cn

¹Present address: Agronomy College of Henan Agricultural University, 95 Wenhua Road, Zhengzhou, 450002, China.

Received 5 October 2010; revised 22 January 2011

Introduction

Mineralization of organic nitrogen (N) into inorganic forms plays a central role in supplying available N for plant growth, ultimately influencing primary productivity of terrestrial ecosystems (Reich et al., 1997). Seasonal patterns of soil N mineralization have been well-studied in the field (Gilliam et al., 2001; Schimel et al., 2004), with most such studies focusing on soil N dynamics during the growing season (Van Der Krift and Berendes, 2001). Recently, soil N processing during dormant seasons has received increased attention because of the potential for N made available throughout this period either being available for spring ephemeral plant growth or leached from the system (Muller, 2003; Zhao et al., 2010).

Freezing events of a range of intensity – from mild to severe and including repeated freeze/thaw cycles - are common during the non-growing season in most high latitude (35-65°N) ecosystems. Such events have the potential to affect release of plant-available soil nutrients (Schimel and Clein, 1996; Grogan et al., 2004). Effects of freezing on soil N mineralization, with a focus on both steady freezing and freeze-thaw cycles, are well documented for a variety of northern latitude ecosystems (Deluca et al., 1992; Schimel and Clein, 1996; Neilsen et al., 2001). Results of these in situ incubation (field) studies rarely exhibit consistent seasonal patterns in soil N dynamics when they experience sequential events of mild freezing, severe freezing, and freezethaw events, precluding broad generalizations of mechanisms of N mineralization and changes in available N supply as a result of freezing.

Soil N mineralization and nitrification are microbial processes that are regulated by a variety of abiotic and biotic factors (Hart et al., 1994; Tietema, 1998). Some studies have reported rates of N mineralization/nitrification to be significantly correlated with either soil temperature, soil moisture, or both in growing season (Gilliam et al., 2001; Wang et al.,

2006) and non-growing season (Zhao et al., 2010), whereas the function of microbial biomass to regulate N dynamics is less clear.

Mongolian pasture constitutes a large part of the contiguous Eurasian steppe in northern China, covering about 1·13 million km2 or 11·8% of the national land area. Severe land degradation in the Inner Mongolian plateau has occurred since the late 1970s, resulting in great reductions in grassland productivity and ecosystem stability (Bai et al., 2004; Liu et al., 2006). Land-use practices, such as grazing, which can be extensive in these Inner Mongolian grasslands, have been demonstrated to severely alter N dynamics of soil (Wolf et al., 2010). Wolf et al. (2010) showed that spring thaw in these Inner Mongolian grasslands can result in a pulse of N2O emissions. To stabilize these ecosystems and improve their productivity, some overgrazed steppes have been fenced and fertilized for restoration since 2000. In addition, based on long-term data (1952-2005), mean monthly temperatures from November to March at this site are <0°C, indicating the likelihood of freezing of surface soil several times during the non-growing season, suggesting the potential for freezing-mediated alteration in soil N dynamics at this site (Zhao et al., 2010). During this time, virtually no data have been collected on soil N mineralization during non-growing season in the fertilized grassland, particularly in the context of interactions with soil freezing. Understanding temporal dynamics of soil N in winter is important not only as basic information regarding N cycling, but also to develop synchronized strategies for regeneration and management of degraded lands (Wardle, 1998; Barbhuiya et al., 2004).

The purpose of this study was to examine effects of freezing on the dynamics of soil N cycling, including N transformations and soil microbial biomass, by utilizing a predictable series of freezing events (mild freezing, severe freezing and freeze-thaw cycles) in the field during the non-growing season. We used an existing N fertilization experiment to examine freezing effects along a gradient of N availability. We also compared the effects of N fertilization during the restoration of degraded pasture.

Material and methods

Description of study site and N fertilizer experiment

The field experiment was conducted in Duolun Restoration Ecology Research Station, the Chinese Academy of Sciences (CAS), located in Duolun County (116°41'E, 41°02′N, altitude 1380 m above mean sea level), in the centre of the Inner Mongolia Autonomous Region,

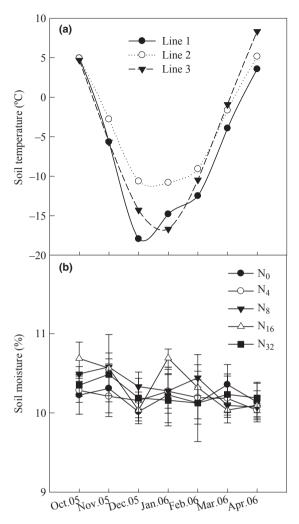


Figure I Changes in mean monthly soil temperatures at the surface and 5-cm depth (a) and soil moisture (b) of the study site. Line 1: mean monthly soil surface temperature during a non-growing season (October 2005-April 2006). Line 2: mean monthly soil temperature at 5-cm depth during the nongrowing season (October 2005-April 2006). Line 3: long-term (1994-2003) mean monthly soil surface temperature (Zhao et al., 2010).

China. This typical grassland is dominated by Stipa krylovii Roshev., and Artemisia frigida Willd. Mean annual temperature is 5·3°C, with mean minimum temperatures of -16.7°C in January and mean maximum temperature of 24·3°C in July. Mean annual precipitation is 401 mm. Over the period of field incubation (October 2005-April 2006), soil temperature (5 cm in depth) ranged from -16·4°C in February 2006 to 11·3°C in October 2005 (Figure 1). A complete micrometeorological system was installed on eddy towers near the fertilizer treatment, with soil temperatures being measured by 107 temperature probes (Zhang et al., 2007). Basic soil characteristics are summarized in Table 1.

The N fertilization treatments were established in 2002, with the entire area fenced to exclude any grazing by vertebrate herbivores. Treatments were administered by adding urea in July of each year at the following rates: 0 (N₀: control), 4 g N m⁻² year⁻¹ (N_4) , 8 g N m⁻² year⁻¹ (N_8) , 16 g N m⁻² year⁻¹ (N_{16}) , and 32 g N m⁻² year⁻¹ (N₃₂). All treatments were replicated five times, resulting in a total of 25 treatment plots. Nitrogen was added as urea and broadcast prior to rains in July of each year to minimize leaching/runoff loss of fertilizer. Plots were randomly located, each being $10 \text{ m} \times 15 \text{ m}$ in size with a minimum of 4 mbetween each plot as buffer (Huang et al., 2008).

Net N mineralization and microbial biomass in mineral soil

Net N mineralization in mineral soil during the non-growing season (October 2005-April 2006) was measured monthly by an intact soil-core incubation technique (Raison et al., 1987). Because of the difficulty in collecting soil samples from frozen soil, all cores for the incubation were installed on 1 October 2005. Seven PVC tubes (5.0 cm in diameter and 15 cm in length) in each plot were driven into the soil for 10 cm, and kept 5 cm above the soil surface. One tube in each plot was removed immediately, and taken back to the laboratory for the measurement of soil inorganic N (NH₄ + -N + NO₃ -N) concentration and microbial biomass. The remaining tubes in each plot were incubated in the field and sampled monthly on the first day of each month from (and including) November 2005 to April 2006.

Thawed soils were mixed thoroughly by hand, whereas frozen soils (November, December, January and February) were reduced to small pieces, with the pieces being homogenized to the extent possible (Schimel et al., 2004). Immediately following, inorganic N concentrations were measured by extracting

10 g fresh soil with 50 mL 2 m KCl for 1 h on a Variable Speed Reciprocal Shaker (Apparatus Co. Ltd., Changzhou, China). Soil slurries were filtered through 45 μ m filter paper, and the extract was analysed by a Segment Flow Analyser (the Skalar autoanalyser system, Breda, The Netherlands) for NH₄ + -N and NO₃-N in the laboratory of the Institute of Botany, CAS. Net N mineralization, nitrification, and ammonification rates were calculated from the monthto-month accumulation of NH₄ + -N and NO₃--N concentrations in the incubated soil cores (Groffman et al., 2001; Zhao et al., 2010). Because N mineralization is the sum of both nitrification and ammonification, these latter two processes were calculated and reported separately.

Soil microbial biomass carbon (MBC) and microbial biomass nitrogen (MBN) were measured on these samples using a fumigation-extraction method (Brookes et al., 1985). Fresh subsamples (approximately 20 g dry weight equivalent) were fumigated with ethanol-free CHCl₃, and were incubated at 25°C for 24 h, whereas a similar amount of subsample was not fumigated. Extracts from fumigated and unfumigated samples were obtained by shaking soil with 0.5 M K₂SO₄ for 30 min. Extracts were filtered through $0.45 \mu m$ filters and frozen at -20°C prior to analysis; extractable N and C were analysed using an automatic analyser (liquiTOC, Hanau, Germany). MBN and MBC were calculated from the difference between extractable N and C contents in the fumigated and the unfumigated samples using conversion factors (kEN and kEC) of 0.45 and 0.38, respectively. Soil was also analysed for moisture content after drying at 105°C for 24 h.

Basic soil properties, litter production and root biomass

Subsamples of soil from each treatment were collected in October 2005, air dried, and used to measure total nitrogen (TN), soil organic carbon (SOC) and pH. Soil moisture, an important driver of N dynamics in these

Table I Basic soil characteristics (0–10 cm) of five nitrogen fertilizer treatments measured on I October 2005 (the beginning date of the study) in Inner Mongolia grassland.

| Treatment | N_0 | N_4 | N_8 | N_{16} | N ₃₂ | |
|-------------------------------------|------------------|------------------|------------------|------------------|-----------------|--|
| SOC (g kg ⁻¹) | 22·4 ± 1·7a | 22·9 ± 1·3a | 24·5 ± 0·7a | 24·4 ± 1·0a | 25·6 ± 1·0a | |
| $TN (g kg^{-1})$ | $2.1 \pm 0.2a$ | $2.2 \pm 0.2ab$ | $2.3 \pm 0.1ab$ | 2·5 ± 0·1ab | $2.6 \pm 0.1b$ | |
| C/N | $10.5 \pm 0.6a$ | $10.6 \pm 0.2a$ | $11.0 \pm 0.5a$ | $10.0 \pm 0.5a$ | $10.0 \pm 0.4a$ | |
| pH (1:2W/V H ₂ O) | $7.30 \pm 0.05c$ | $6.97 \pm 0.06c$ | $7.03 \pm 0.22c$ | $6.38 \pm 0.19b$ | 5·85 ± 0·15a | |
| Litter biomass (g m ⁻²) | 154·1 ± 41·2a | 163·8 ± 29·4a | 196·6 ± 23·2a | 195·3 ± 50·3a | 260·7 ± 32·0a | |
| Root biomass (g m ⁻²) | 1676·1 ± 301·7a | 1110·0 ± 262·2a | 1124·5 ± 357·4a | 1162·1 ± 148·2a | 927·0 ± 114·7a | |

Different letters indicate statistical significance among the five fertilizer treatments at P < 0.05 (n = 5). TN, total N; SOC, soil organic carbon.

Inner Mongolian grasslands (Wolf et al., 2010), was determined gravimetrically by comparing moist and air-dry soil weight. Soil TN was analysed using Kjeldahl acid-digestion method (Gallaher et al., 1976) with an Alpkem autoanalyser (Kjeltec System 1026 Distilling Unit, Hillerød, Denmark), whereas SOC was analysed using the H₂SO₄-K₂Cr₂O₇ oxidation method (Nelson and Sommers, 1982). Soil pH was determined on mixtures of fresh soil with deionized water (1:2 w/v) using glass electrode.

In 2005, field sampling was conducted mid-August, typically the period of maximum aboveground biomass (Bai et al., 2004). In each plot, a 1-m \times 1-m sampling quadrat was established, and the above-ground biomass in the quadrat was clipped to ground level. Following oven drying, this quantity was considered equal to the above-ground net primary productivity of the current year. Plant litter was also collected from one 1-m² quadrat within each of the 25 plots. Litter biomass was determined by oven drying litter material to a constant mass at 70°C. Root material was taken by sampling 8-cm diameter soil cores to 10 cm depth and separating roots from mineral soil; two cores were sampled in each plot. Root biomass was determined by oven drying at 70°C to constant mass.

Statistical analysis

Two-way analysis of variance was used to examine the effects of N fertilization, freezing (as sampling date), and their interactions on soil moisture, mineral N pools, mineralization rate, nitrification rate, ammonification rate, microbial biomass C and microbial biomass N. For a specific sampling date, Duncan's multiple range test was used to separate treatments means. Pearson product-moment correlation was used to test the relationship of soil N mineralization, nitrification and ammonification rates with microclimatic factors, soil characteristics and microbial biomass, respectively. Linear stepwise regression procedures were used to determine the correlations between basic soil properties and microbial biomass or soil net N transformation. All statistical analyses were performed using the software program SPSS, ver. 10.0 (SPSS Inc., Chicago, IL, USA).

Results

Net rates of N mineralization, nitrification and ammonification

Net N mineralization, nitrification and ammonification rates in soils of the five fertilizer treatments varied significantly during the period October 2005 to April 2006 (Figure 2). During this time, soil net N mineralization in the five treatments declined gradually from

October to November, increasing from December (mean rate was $0.06~\mu g~g^{-1}~d^{-1}$) – January (mean rate was $0.05~\mu g~g^{-1}~d^{-1}$) – February (mean rate was $0.09~\mu g~g^{-1}~d^{-1}$), and again in April. The overall daily rate ranged from -0.29 to $0.51 \mu g g^{-1} d^{-1}$ during the study period (Figure 2a). Relative to the control (N_0) , net N mineralization and accumulations of mineral N increased significantly with increasing N fertilization (Tables 2 and 3).

Net nitrification varied significantly with incubation period, N fertilization, and the interaction of period and fertilization (Table 2). Net nitrification ranged from -0.18 to $0.32 \mu g g^{-1} d^{-1}$ (Figure 2b) during the study, with mean monthly rates being positive, except in March. Relative to N₀, net nitrification and accumulation of nitrate increased by 9 and 880%, respectively, with increased N fertilization (Table 3).

Net ammonification in the fertilizer treatments showed similar temporal patterns to that of N mineralization, with mean ammonification rate ranging from – 0·23 to 0·26 μ g g⁻¹ d⁻¹(Figure 2c). Ammonification and accumulation of ammonium did not vary significantly among the five fertilizer treatments (Tables 2, 3 and Figure 5).

Variation of soil microbial biomass during the non-growing season

Soil microbial biomass C and N showed temporal variations during the sample period, varying significantly with sampling time and N treatment (Table 2 and Figure 3). Microbial biomass C ranged from 185 to 2464 $\mu g g^{-1}$, initially declining gradually in the five fertilizer treatments, then increasing drastically with highest values for N_8 , N_{16} and N_{32} treatments in February, and in March for No and N4 treatments (Figure 3a). Microbial biomass N varied from 9 to 132 $\mu g g^{-1}$, increasing from October to November and declining in December. Following an increase in January, microbial biomass N declined until April (Figure 3b).

Soil microbial biomass C increased linearly with N fertilization up to the 16 g N m⁻² treatment, declining to a minimum at the 32 g N m⁻² treatment (Figure 4a). In contrast, microbial biomass N declined linearly throughout the range of added N (Figure 4b).

Seasonal variations of soil mineral N pool

Available pools of NH₄ + -N and NO₃-N varied significantly with sampling date and N fertilization (Table 2). Concentrations of NH₄ + -N in the five treatments declined gradually, and by as much as 46 to 69% by the end of the incubation, compared to initial values (Figure 5a). In contrast, NO₃-N concentrations

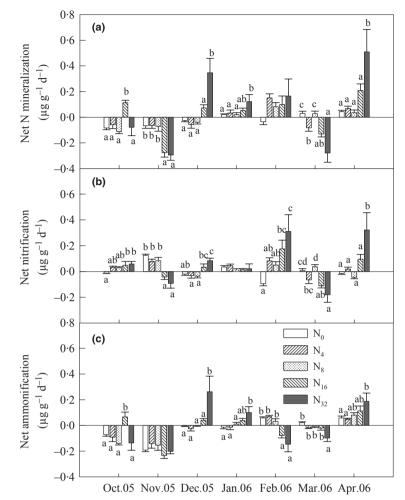


Figure 2 Changes in soil net N mineralization rate (a), net nitrification rate (b) and net N ammonification rate (c) in five N fertilizer treatments during the nongrowing season (October 2005-April 2006). Values are means (n = 5), standard errors shown. Significant differences among fertilizer treatments are indicated by different letters at P < 0.05. The periods of October-November and November-December correspond to mild freezing, January-February, and March-April corresponds to deep freezing and freeze-thaw phases.

Table 2 F-ratios of the two-way ANOVA of sampling dates and N fertilizer treatments on soil moisture (SM), NH₄ + -N, NO₃ -N, soil N mineralization rates, nitrification rates, ammonification rates, microbial biomass C and microbial biomass N during a non-growing season in Inner Mongolian grassland, China.

| | | Soil moisture | Mineral (mg N | | N | et rate (ug g ⁻¹ | rate (ug $g^{-1} d^{-1}$) | | ial bio- ass g ⁻¹) |
|-------------------|---|------------------|----------------------|--------------------|----------------|-----------------------------|----------------------------|--------|--------------------------------------|
| | | (%) | NH ₄ + -N | NO ₃ -N | Mineralization | Nitrification | Ammonification | C | N |
| Sampling date | F | 1.46 | 16.98 | 15.03 | 23.31 | 8.89 | 37.62 | 225.37 | 73.48 |
| | P | 0.19 | 0.001 | 0.001 | 0.001 | 0.001 | 0.001 | 0.001 | 0.001 |
| Fertilizer | F | 0.65 | 48.03 | 196.88 | 3.11 | 3.23 | 0.53 | 19.87 | 2.59 |
| | P | 0.63 | 0.001 | 0.001 | 0.02 | 0.01 | 0.72 | 0.001 | 0.04 |
| Fertilizer * date | F | 0.37 | 1.02 | 4.49 | 6.52 | 6.28 | 5.62 | 51.18 | 2.85 |
| | P | 0.99 | 0.45 | 0.001 | 0.001 | 0.001 | 0.001 | 0.001 | 0.001 |

Significance at *P < 0.05, **P < 0.01 and ***P < 0.001, (n = 5).

Table 3 Comparisons of the mean soil moisture, mineral N pool (NH₄ + -N, NO₃-N), accumulative mineralized N (Accum min N), nitrified N (Accum nit N) and ammonified N (Accum amm N) among five treatments in Inner Mongolia, China during a non-growing season.

| Fertilizer | N_0 | N_4 | N_8 | N_{16} | N ₃₂ |
|---|-----------------|-----------------|-------------------|-------------------|------------------|
| Soil moisture (%) | 10·2 ± 0·1a | 10·2 ± 0·1a | 10·3 ± 0·1a | 10·4 ± 0·1a | 10·3 ± 0·1a |
| NH_4 + -N pool (mg N m ⁻²) | 497·6 ± 58·4a | 532·6 ± 62·1a | 579·9 ± 55·8a | $914.2 \pm 71.0b$ | 1621·1 ± 145·1c |
| NO ₃ -N pool (mg N m ⁻²) | 331·2 ± 35·4a | 396·5 ± 38·9a | $513.8 \pm 41.0b$ | 827·3 ± 61·5c | 1608·0 ± 75·0d |
| Accum mineral N (μg g ⁻¹) | $-3.6 \pm 1.4a$ | $-0.4 \pm 2.5a$ | $-2.1 \pm 2.3a$ | 5·8 ± 3·4ab | $17.3 \pm 11.4b$ |
| Accum nitrif N (μg g ⁻¹) | $0.8 \pm 0.3a$ | 5·1 ± 1·7a | 3·7 ± 1·6a | 6.9 ± 1.5 ab | $16.9 \pm 7.3b$ |
| Accum ammon N (μg g ⁻¹) | -4·4 ± 1·2a | −5·5 ± 1·4a | −5·8 ± 1·5a | -1·2 ± 2·2a | 0·4 ± 5·3a |

Significant differences among the treatments are indicated by different letters at P < 0.05 (n = 5).

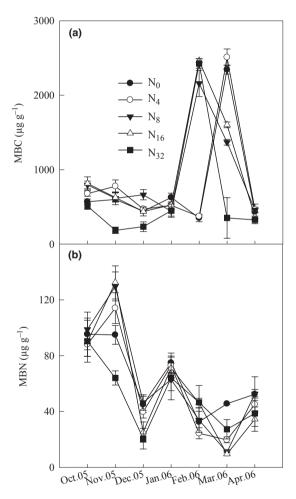


Figure 3 Temporal variations of soil microbial biomass C (a) and microbial biomass N (b) during the non-growing season. Values are means (n = 5), standard errors shown.

increased gradually over time (Figure 5b) by as much as 127% by the end of the period. Relative to the control, mean NH₄ + -N and NO₃-N concentrations in the four fertilized plots increased by 153 and 83%, respectively.

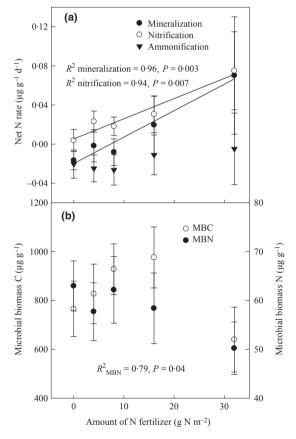


Figure 4 Relationships between soil N mineralization rate (a) and microbial biomass (b) with N fertilization (n = 5).

Correlations between N mineralization and climatic factors, soil characteristics and microbial biomass

Net rates of N mineralization, nitrification and ammonification exhibited contrasting relationships with microclimatic factors, microbial biomass, and soil characteristics (Table 4). Net N mineralization was

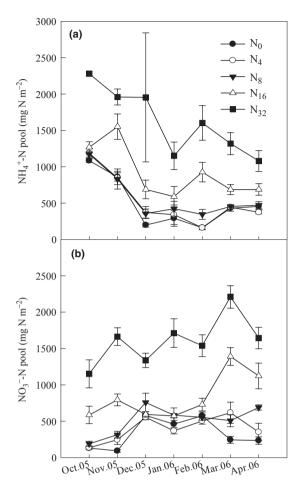


Figure 5 Temporal variation in soil NH₄ + -N (a) and NO₃-N (b) pools in five N treatments during non-growing season (October 2005-April 2006). Periods of October/November-November/December correspond to mild freezing, January / February – March / April correspond to deep freezing/freeze-thaw phases.

significantly and negatively correlated with MBN, C/N, pH and positively correlated with litter biomass. Net nitrification was significantly correlated with pH and litter biomass, and net ammonification was negatively correlated with MBN and C/N. Linear regression analysis showed that soil microbial biomass N explained 36% (F = 4.78, P = 0.04) of temporal variation in net N mineralization and soil microbial biomass C and microbial biomass N explained 60% (F = 18.16, P < 0.0001) and 67% (F = 13.31, P < 0.0001) of seasonal patterns in ammonification. Net N mineralization, nitrification and ammonification rates were negatively correlated with C/N ratio and pH, and positively correlated with litter biomass. Linear regression analysis also indicated that litter biomass explained 52% (F = 8.30, P = 0.008) of

Table 4 Linear correlations of soil N mineralization, nitrification and ammonification with temperature (n = 35), microbial biomass (n = 35), or basic soil properties (n = 25) during the non-growing season.

| | Mineralization | Nitrification | Ammonification |
|-------------|----------------|---------------|----------------|
| Soil | -0.06 | 0.005 | -0.09 |
| temperature | | | |
| Air | -0.08 | 0.02 | -0.14 |
| temperature | | | |
| MBC | 0.02 | 0.22 | -0.16 |
| MBN | -0.36* | 0.09 | -0.59** |
| C/N | -0.39* | -0.28 | -0.48* |
| ratio | | | |
| pН | -0.46* | -0.49* | -0.27 |
| Litter | 0.52** | 0.52** | 0.38 |
| biomass | | | |

Values shown are Pearson product-moment correlation coefficients. TN, total soil N; SOC, soil organic C.

Significance at *P < 0.05 and **P < 0.01.

variation in soil N mineralization rate among different treatments. Both litter biomass and pH explained 52% (F = 8.31, P = 0.008) and 62% (F = 7.03, P = 0.004), respectively, of variation in N nitrification rate, while soil C/N explained 48% of N ammonification rate (F = 6.93, P = 0.02).

Discussion

Temporal patterns of soil N mineralization and mineral N pools

In this study, net N mineralization rates in the fertilizer treatments showed significant temporal variation during the non-growing season, with much of this variation related to the fact that these soils experienced three distinct freezing events over time. These include mild freezing (end of October-November 2005), deep freezing (December 2006-February 2006), and rapidly alternating freeze-thaw events (March-April 2006) (Figure 1). During mild freezing, soil temperatures declined to -2°C, and net N mineralization was negative (i.e. net N immobilization) (Figure 2a). This is consistent with results of other studies showing available N to either be immobilized or exhibit minimal change in response to mild freezing (Groffman et al., 2001; Neilsen et al., 2001; Gilliam et al., 2010; Zhao et al., 2010). Gilliam et al. (2010) suggested that mild freezing may inhibit N mineralizing microbes and stimulate N immobilizing groups. This is consistent with the increase in microbial biomass N in our study (Figure 3b). Decreasing microbial biomass C (Figure 3a) also suggests that more available C was released after mild freezing to

(2011).

stimulate microbial activities, and resulting in more mineral N being immobilized by soil microbes (Corre et al., 2002). Root mortality may also enhance N immobilization, since available C is released when plant roots freeze, stimulating microbial activity (Groffman et al., 2001). Lower microbial biomass in the treatments appeared related to faster net N mineralization, whereas higher microbial biomass was correlated with N immobilization, consistent with the findings of Gilliam et al.

Severe freezing occurred when soil temperatures declined below -10°C (Figure 1), a time during which net N mineralization in the five treatments was positive (Figure 2a). These results are consistent with published findings that freezing soil at temperatures between -10 and -15°C substantially increases net N mineralization (Deluca et al., 1992; Neilsen et al., 2001; Zhang et al., 2008; Gilliam et al., 2010; Zhao et al., 2010). Observed declines in microbial biomass C and N (Figure 3) are likely related to microbial mortality at these severe freezing temperatures (Edwards and Cresser, 1992). Cells and associated protoplasm from fine roots killed by severe freezing also might be a source of N substrate available for surviving microbial biomass (Campbell and Biederbeck, 1972). In addition, microbial activity may be enhanced from more C available from detritus and microbes killed by freezing (Christensen and Tiedje, 1990). Such interactions among soils, roots, and microbes may explain increases of soil N mineralization (Figure 2), consistent with the results of Neilsen et al. (2001), who found that mild freezing had few effects on N mineralization, whereas severe freezing at -13°C stimulated N mineralization.

The drastic change in microbial C and N and, more important, the lack of consistency of temporal patterns between two microbial characteristics that are commonly closely correlated, is notable (Figure 3). As already suggested, this may be related in part to freezing-mitigated microbial dynamics, wherein cell lysis may cause changes in soil N without changes in soil C. Indeed, working in similar Inner Mongolian steppes, Wolf *et al.* (2010) found microbial populations decreased by 80% with the onset of winter, consistent with patterns displayed in Figure 3b.

Perhaps more likely, however, is that these patterns are related to profound shifts in soil microbial community structure, particularly a shift from bacterial- to fungal-dominated communities. Gilliam *et al.* (2011) reported that soils with low N availability had higher microbial biomass (530 μ mol PLFA kg⁻¹ soil) and fungal:bacterial ratios of (24·2), whereas high N soils had lower microbial biomass (399 μ mol PLFA kg⁻¹ soil) and fungal:bacterial ratios (12·1), supporting the pattern shown in Figure 4b. Working in North American grasslands, McCulley and Burke (2004) found

similar shifts towards fungal dominance in response to changes in soil N status. This potential change in microbial community structure (i) underlines the dynamic nature of soil microbes, particularly those associated with N processing and (ii) has important implications for restoration and management of these grasslands. Accordingly, we suggest that further work be done to specifically examine and characterize soil microbial communities and their potential change with freezing and N additions.

From March to April 2006, these soils experienced alternating freeze—thaw events, with soil temperatures ranging from –2 to 5°C. Repeated freezing and thawing can represent both a physical and biological disturbance of soil, leading to physical disruption of soil microbial cells and release of substrates protected by soil aggregates (Edwards and Cresser, 1992).

Net nitrification was positive in each monthly incubation period, except for March (Figure 2), a pattern that was correlated with neither soil temperature nor microbial biomass (Table 4), suggesting that soil nitrification was only indirectly regulated by biotic or abiotic factors. During this time, nitrifier activity continued at lower temperatures, with nitrifying bacteria likely acclimating to changes in temperature, which changed gradually in the field (Cookson *et al.*, 2002). As a result, nitrification rates varied slowly (Figure 2b) (Zhao *et al.*, 2010) and, without plant uptake during this dormant period, accumulation of soil NO₃⁻ increased.

Soil $\mathrm{NH_4}^+$ decreased and $\mathrm{NO_3}^-$ increased during the non-growing season (Figure 5), consistent with Schimel *et al.* (2004) and Zhao *et al.* (2010). Seasonal patterns of $\mathrm{NH_4}^+$ and $\mathrm{NO_3}^-$ may be attributed to freezing, which can disrupt coupling between soil N mineralization and microbial immobilization of N (Maithani *et al.*, 1998; Gilliam *et al.*, 2010). During the study period, nitrification was higher than mineralization and ammonification in the five treatments, suggesting that nitrification is the predominant N transformation process, simultaneously increasing $\mathrm{NO_3}^-$ and decreasing $\mathrm{NH_4}^+$ in the soil.

Comparison of N mineralization and nitrification among N fertilizer treatments

Fertilizer N significantly affected soil N mineralization, with both net N mineralization and nitrification increasing linearly with the N fertilizer added. Soil biochemical characteristics, such as C/N ratio and pH, and soil microbial communities likely contributed to this pattern. Soil C/N ratios have been shown to play an important role in regulating N mineralization (Lovett et al., 2002; Christenson et al., 2009). Significant negative correlation between C/N ratio and soil N mineralization indicated that the treatments with

higher C/N had lower rates of N mineralization. Under conditions of lower C/N ratios (indicating higher N availability), microbial growth is more limited by C availability in soil organic matter. Because N availability is sufficient, N mineralization is generally stimulated. In contrast when C/N ratios are higher, microbes become N-limited, resulting in greater N immobilization (Nadelhoffer et al., 1991; Steltzer and Bowman, 1998).

Soil pH has been shown to be another factor potentially controlling net N mineralization and nitrification (Gilliam et al., 2004). Significant negative correlations between soil pH and N mineralization/ nitrification suggest that soil pH influences soil N mineralization directly or indirectly during the nongrowing season (Table. 4). Soil pH declined with increased N loading (Guo et al., 2010), and enhanced soil acidity may suppress directly the functioning of the microbial community (Compton et al., 2004).

Litter production increased with N application rates (Table 1), which also stimulated soil microbial activity (Bowman et al., 2004), affected soil microbial biomass (Fisk and Fahey, 2001; Aerts et al., 2006; Liu et al., 2006) and regulated soil N mineralization. Positive correlation between N mineralization and litter biomass suggests that increased litter biomass may stimulate soil N mineralization during the non-growing season. Increasing litter biomass generally increases litter decomposition, which influences soil microbial activity, mediating conversion of soil organic N to inorganic forms (NO3 and NH4 +) (Weintraub and Schimel, 2003; Sun et al., 2004), and regulating soil N availability directly (Huang et al., 1998; Liu et al., 2000). Changes in litter chemistry, which was not determined in this study, can also greatly influence temporal patterns of net N mineralization and nitrification and further mitigate responses to N fertilization (Bowman et al., 2004; Aerts et al., 2006). Changes in root biomass could also affect microbial biomass through altering the availability of C (Treseder, 2008) and physical soil environment (Wallenstein et al., 2006). The relationship between microbial biomass C and root biomass was not significant (Table 3), suggesting that C limitation to soil microbial biomass growth in the fertilizer treatments might not occur in this grassland (Zhang et al., 2008).

Conclusion: Linkage of N fertilization and effects of soil freezing

The need to fertilize degraded Inner Mongolian grasslands for the purpose of restoration is inextricably linked to the phenomenon of soil freezing and, ultimately, its effects on soil N dynamics. This region experiences ambient air temperatures <0°C for a considerable part of the non-growing season, a time during which plant uptake of mineral N is minimal. As shown in this and other studies (Groffman et al., 2001; Gilliam et al., 2010), freezing can increase the size of available soil N pools, leading to accumulation of mineral N beyond demand by plants. In this way, freezing can both mimic and exacerbate effects of N fertilization. Although it was not within the scope this study to measure other soil responses, the potential for base cation leaching associated with mobile NO₃⁻ in the soil must be considered when addressing restoration strategies.

Soil N mineralization showed distinct temporal variation during the non-growing season, a pattern that appeared regulated by microbial biomass. Net nitrification was the dominant form of N transformation. Considerable available N accumulated during this dormant period, which would be immediately available for plant uptake in the following growing season. Effects of N fertilization on soil N mineralization were related to variation in soil pH, C/N ratio, and plant biomass. Management of these and similar grasslands, especially those which utilize additions of fertilizer N, should take account of the non-growing season effects of changes in ambient temperatures on soil N dynamics, which can mitigate plant response to N additions. Future work will investigate ecosystem-level implications for these treatments in the context of soil freezing, including net primary productivity and potential changes in plant community structure and composition.

Acknowledgments

This study was supported by grants from the National Natural Science Foundation of China under the Innovative Research Group Project (30521002) and from the Chinese Academy of Sciences under the Key Research Project (KSCX2-SW-127).

References

AERTS R., VAN LOGTESTIJN R. and KARLSSON P.S. (2006) Nitrogen supply differentially affects litter decomposition rates and nitrogen dynamics of sub-arctic bog species. Oecologia, 146, 652-658.

BAI Y.F., HAN X., WU J., CHEN Z. and LI L. (2004) Ecosystem stability and compensatory effects in the Inner Mongolia grassland. Nature, 431, 181-184.

BARBHUIYA A.R., ARUNACHALAM A., PANDEY H.N., ARUNACHALAM K., KHAN M.L. and NATH P.C. (2004) Dynamics of soil microbial biomass C, N and P in disturbed and undisturbed stands of a tropical wetevergreen forest. European Journal of Soil Biology, 40, 113-121

BOWMAN W.D., STELTZER H., ROSENSTIEL T.N., CLEVE-LAND C.C. and MEIER C.L. (2004) Litter effects of two co-occurring alpine species on plant growth, microbial

- activity and immobilization of nitrogen. Oikos, 104, 336-
- Brookes P.C., Landman A., Pruden G. and Jenkinson D.S. (1985) Chloroform fumigation and the release of soil nitrogen: a rapid direct extraction method to measure microbial biomass nitrogen in soil. Soil Biology and Biochemistry, 17, 837-842.
- CAMPBELL C.A. and BIEDERBECK V.O. (1972) Influence of fluctuating temperatures and constant soil moistures on nitrogen changes in amended and unamended loam. Canadian Journal of Soil Science, 52, 323-336.
- CHRISTENSEN S. and TIEDJE J.M. (1990) Brief and vigorous N2O production by soil at spring thaw. Journal of Soil Science, 41, 1-4.
- CHRISTENSON L.M., LOVETT G.M., WEATHERS K.C. and ARTHUR M.A. (2009) The influence of tree species, nitrogen fertilization, and soil C to N ratio on gross soil nitrogen transformations. Soil Science Society of America Journal, 73, 638-646.
- COMPTON J.E., WATRUD L.S., PORTEOUS L.A. and De-GROOD S. (2004) Response of soil microbial biomass and community composition to chronic nitrogen additions at Harvard forest. Forest Ecology and Management, 196, 143-158
- COOKSON W.R., CORNFORTH I.S. and ROWARTH J.S. (2002) Winter soil temperature (2-15°C) effects on nitrogen transformations in clover green manure amended or unamended soils; a laboratory and field study. Soil Biology and Biochemistry, 34, 1401-1415.
- CORRE M.D., SCHNABEL R.R. and STOUT W.L. (2002) Spatial and seasonal variation of gross nitrogen transformations and microbial biomass in a Northeastern US grassland. Soil Biology and Biochemistry, 34, 445-457.
- DELUCA T.H., KEENEY D.R. and McCARTY G.W. (1992) Effects of freeze-thaw events on mineralization of soil nitrogen. Biology and Fertility of Soils, 14, 116-120.
- EDWARDS A.C. and CRESSER M.C. (1992) Freezing and its effects on chemical and biological properties of soil. Advances in Soil Science, 18, 59-79.
- FISK M.C. and FAHEY T.J. (2001) Microbial biomass and nitrogen cycling responses to fertilization and litter removal in young northern hardwood forests. Biogeochemistry, 53, 201-223.
- GALLAHER R.N., WELDON C.O. and Boswell F.C. (1976) A semi-automated procedure for total nitrogen in plant and soil samples. Soil Science Society of America Journal, 40, 887-889.
- GILLIAM F.S., YURISH B.M. and ADAMS M.B. (2001) Temporal and spatial variation of nitrogen transformations in nitrogen-saturated soils of a Central Appalachian hardwood forest. Canadian Journal of Forest Research, 31, 1768-1785.
- GILLIAM F.S., ADAMS M.B., DICK D.A. and KERR M.L. (2004) Effects of silvicultural practices on soil carbon and nitrogen in a nitrogen saturated Central Appalachian hardwood forest ecosystem. Environmental Management, 32, S108-S119.
- GILLIAM F.S., COOK A. and LYTER S. (2010) Effects of experimental freezing on soil nitrogen (N) dynamics in soils of a net nitrification gradient in an N-saturated

- hardwood forest ecosystem. Canadian Journal of Forest Research. 40, 436-444.
- GILLIAM F.S., McCulley R.L. and Nelson J.A. (2011) Spatial variability in soil microbial communities in a nitrogen-saturated hardwood forest watershed. Soil Science Society of America Journal, 75, 280-286.
- GROFFMAN P.M., DRISCOLL C.T., FAHEY T.J., HARDY J.P., FITZHUGH R.D. and TIERNEY G.L. (2001) Effects of mild winter freezing on soil nitrogen and carbon dynamics in a northern hardwood forest. Biogeochemistry, 56, 191-213.
- GROGAN P., MICHELSEN A., AMBUS P. and JONASSON S. (2004) Freeze-thaw regime effects on carbon and nitrogen dynamics in sub-arctic heath tundra mesocosms. Soil Biology and Biochemistry, 36, 641-654.
- Guo J.H., Liu X.J., Zhang Y., Shen J.L., Han W.X., Zhang W.F., CHRISTIE P., GOULDING K.W.T., VITOUSEK P.M. and ZHANG F.S. (2010) Significant acidification in major Chinese croplands. Science, 327, 1008-1010.
- HART S.C., NASON G.E., MYROLD D.D. and PERRY D.A. (1994) Dynamics of gross nitrogen transformations in an old-growth forest: the carbon connection. Ecology, 75, 880-891.
- HUANG J., HAN X. and CHEN L. (1998) Studies on litter decomposition processes in a temperate forest ecosystem. I. Change of organic matter in oak (Quercus liaotungensis Koidz.) twigs. Ecological Research, 13, 163-170.
- Huang J.Y., Zhu X.G., Yuan Z.Y., Song S.H., Li X. and Li L.H. (2008) Changes in nitrogen resorption traits of six temperate grassland species along a multi-level N addition gradient. Plant and Soil, 306, 149-158.
- LIU W.Y., Fox J.E.D. and Xu Z.F. (2000) Leaf litter decomposition of canopy trees, bamboo and moss in a montane moist evergreen broad-leaved forest on Ailao Mountain, Yunnan, south-west China. Ecological Research, 15, 435-447.
- LIU P., HUANG J.H., HAN X.G., SUN O.J. and ZHOU Z. (2006) Differential responses of litter decomposition to increased soil nutrients and water between two contrasting grassland plant species of Inner Mongolia, China. Applied Soil Ecology, 34, 266-275.
- LOVETT G.M., WEATHERS K.C. and ARTHUR M.A. (2002) Control of nitrogen loss from forested watersheds by soil carbon:nitrogen ratio and tree species composition. Ecosystems, 5, 712-718.
- MAITHANI K., ARUNACHALAM A., TRIPATHI R.S. and PANDEY H.N. (1998) Nitrogen mineralization as influenced by climate, soil and vegetation in a subtropical humid forest in northeast India. Forest Ecology and Management, 109, 91-101.
- McCulley R.L. and Burke I. (2004) Microbial community composition across the Great Plains: landscape versus regional variability. Soil Science Society of America Journal, **68**, 106-115.
- MULLER R.N. (2003) Nutrient relations of the herbaceous layer in deciduous forest ecosystems. In: Gilliam F.S. and Roberts M.R. (eds) The herbaceous layer in forests of eastern North America, pp. 15-37. New York: Oxford University Press.

- NADELHOFFER K.J., GIBLIN A.E., SHAVER G.R. and LAUNDRE J.A. (1991) Effects of temperature and substrate quality on element mineralization in six arctic soils. Ecology, 72, 242-253.
- NEILSEN C.B., GROFFMAN P.M., HAMBURG S.P., DRISCOLL C.T., FAHEY T.J. and HARDY J.P. (2001) Freezing effects on carbon and nitrogen cycling in northern hardwood forest soils. Soil Science Society of America Journal, 65, 1723-1730.
- Nelson D.W. and Sommers L.E. (1982) Total carbon, organic carbon, and organic matter. In: PAGE A.L., MILLER R.H. and Keeney D.R. (Eds) Methods of soil analysis, pp. 1-129.. Madison, WI, USA: American Society of Agronomy and Soil Science Society of America.
- RAISON R.J., CONNELL M.J. and KHANNA P.K. (1987) Methodology for studying fluxes of soil mineral N in situ. Soil Biology and Biochemistry, 19, 521-530.
- REICH P.B., GRIGAL D.F., ABER J.D. and GOWER S.T. (1997) Nitrogen mineralization and productivity in 50 hardwood and conifer stands on diverse soils. Ecology, 78, 335-347.
- SCHIMEL J.P. and CLEIN J.S. (1996) Microbial response to freeze-thaw cycles in tundra and taiga soils. Soil Biology and Biochemistry, 28, 1061-1066.
- SCHIMEL J.P., BILBROUGH C. and WELKER J.M. (2004) Increased snow depth affects microbial activity and nitrogen mineralization in two Arctic tundra communities. Soil Biology and Biochemistry, 36, 217-227.
- STELTZER H. and BOWMAN W.D. (1998) Differential influence of plant species on soil nitrogen transformations within moist meadow alpine tundra. Ecosystems, 1, 464-474.
- Sun O.J., Campbell J., Law B.E. and Wolf V. (2004) Dynamics of carbon storage in soils and detritus across chronosequences of different forest types in the Pacific Northwest USA. Global Change Biology, 10, 1470-
- TIETEMA A. (1998) Microbial carbon and nitrogen dynamics in coniferous forest floor material collected along a European nitrogen deposition gradient. Forest Ecology and Management, 101, 29-36.

- TRESEDER K.K. (2008) Nitrogen additions and microbial biomass: a meta-analysis of ecosystem studies. Ecology Letters. 11. 1111-1120.
- VAN DER KRIFT T.A.J. and BERENDES F. (2001) The effect of plant species on soil nitrogen mineralization. Journal of Ecology, 89, 555-561.
- WALLENSTEIN M.D., McNulty S., Fernandez I.J., BOGGS J. and SCHLESINGER W.H. (2006) Nitrogen fertilization decreases forest soil fungal and bacterial biomass in three long-term experiments. Forest Ecology and Management, 222, 459-468.
- WANG C.H., WAN S.Q., XING X.R., ZHANG L. and HAN X.G. (2006) Temperature and soil moisture interactively affected soil net N mineralization in temperate grassland in Northern China. Soil Biology and Biochemistry, 38, 1101-1110.
- WARDLE D.A. (1998) Controls of temporal variability of the soil microbial biomass: a global-scale synthesis. Soil Biology and Biochemistry, 30, 1627-1637.
- WEINTRAUB M.N. and SCHIMEL J.P. (2003) Interactions between carbon and nitrogen mineralization and soil organic matter chemistry in arctic tundra soils. Ecosystems, **6**, 129-143.
- Wolf B., Zheng X., Brüggemann N., Chen X., Dannenmann M., Han X., Sutton M.A., Wu H., Yao Z. and Butterbach-Bahl K. (2010) Grazing-induced reduction of natural nitrous oxide release from continental steppe. Nature, 464, 881-884.
- ZHANG W.L., CHEN S.P., CHEN J., WEI L., HAN X.G. and LIN G.H. (2007) Biophysical regulations of carbon fluxes of a steppe and a cultivated cropland in semiarid Inner Mongolia. Agricultural and Forest Meteorology, 146, 216–229.
- ZHANG X.L., WANG Q.B., LI L.H. and HAN X.G. (2008) Seasonal variations in nitrogen mineralization under three land use types in a grassland landscape. Acta Oecologica, 34, 322-330.
- ZHAO H.T., ZHANG X.L., XU S.T., ZHAO X.G., XIE Z.B. and WANG Q.B. (2010) Effect of freezing on soil nitrogen mineralization under different plant communities in a semi-arid area during a non-growing season. Applied Soil Ecology, 45, 187-192.